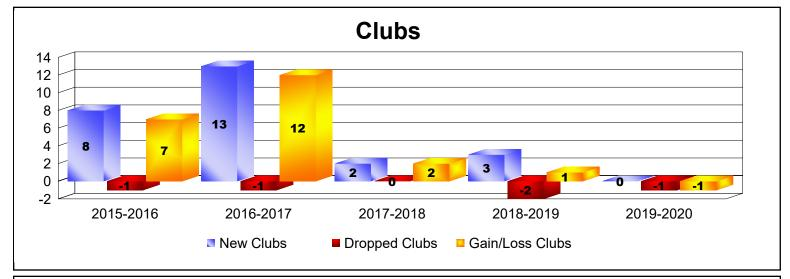
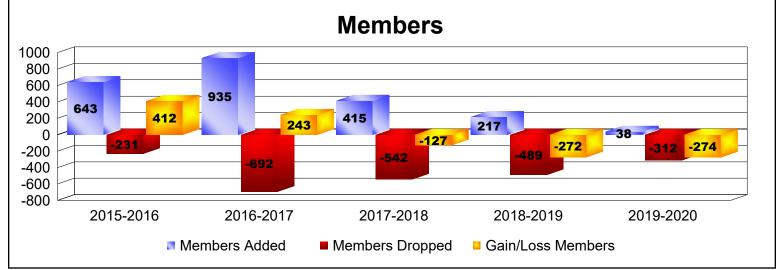
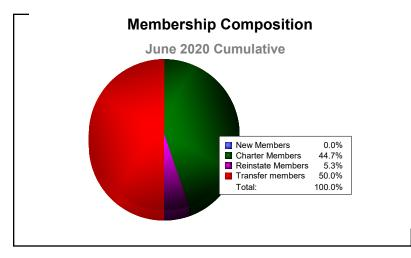
District 385

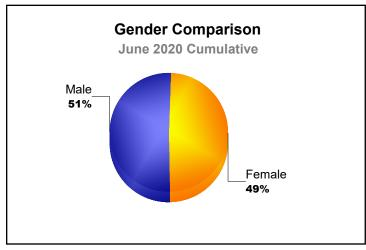
As of June 2020 Cumulative

Year	New Clubs	Dropped Clubs	Gain/ Loss Clubs	New Members	Charter Members	Reinstate Members	Transfer Members	Total Member Added	Total Members Dropped	Gain/ Loss Members
2015-2016	8	-1	7	361	253	13	16	643	-231	412
2016-2017	13	-1	12	468	429	20	18	935	-692	243
2017-2018	2	0	2	264	124	12	15	415	-542	-127
2018-2019	3	-2	1	81	108	7	21	217	-489	-272
2019-2020	0	-1	-1	0	17	2	19	38	-312	-274
Average	5	-1	4	235	186	11	18	450	-453	-4









MBR0065 Page 1 of 1 7/7/2020 3:45:26AM